

153 TOWER BRIDGE ROAD LONDON SE1

Newham's Yard is the phased off plan release of 29 highly specified apartments located less than 10 minutes walk of Tower Bridge & London Bridge transport interchange.



The overall development will be a major new mixed use landmark courtyard scheme comprising residential, restaurants, offices, an independently operated gymnasium, an apart hotel and new public realm.



]

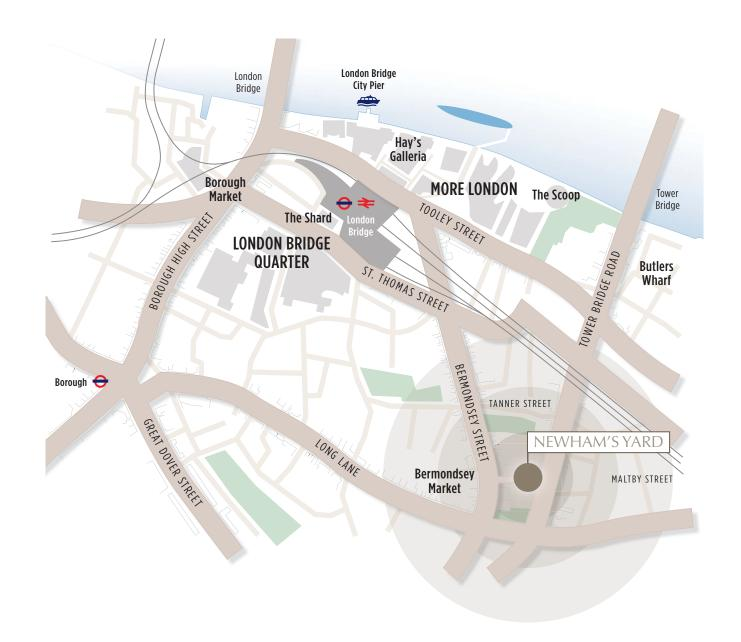


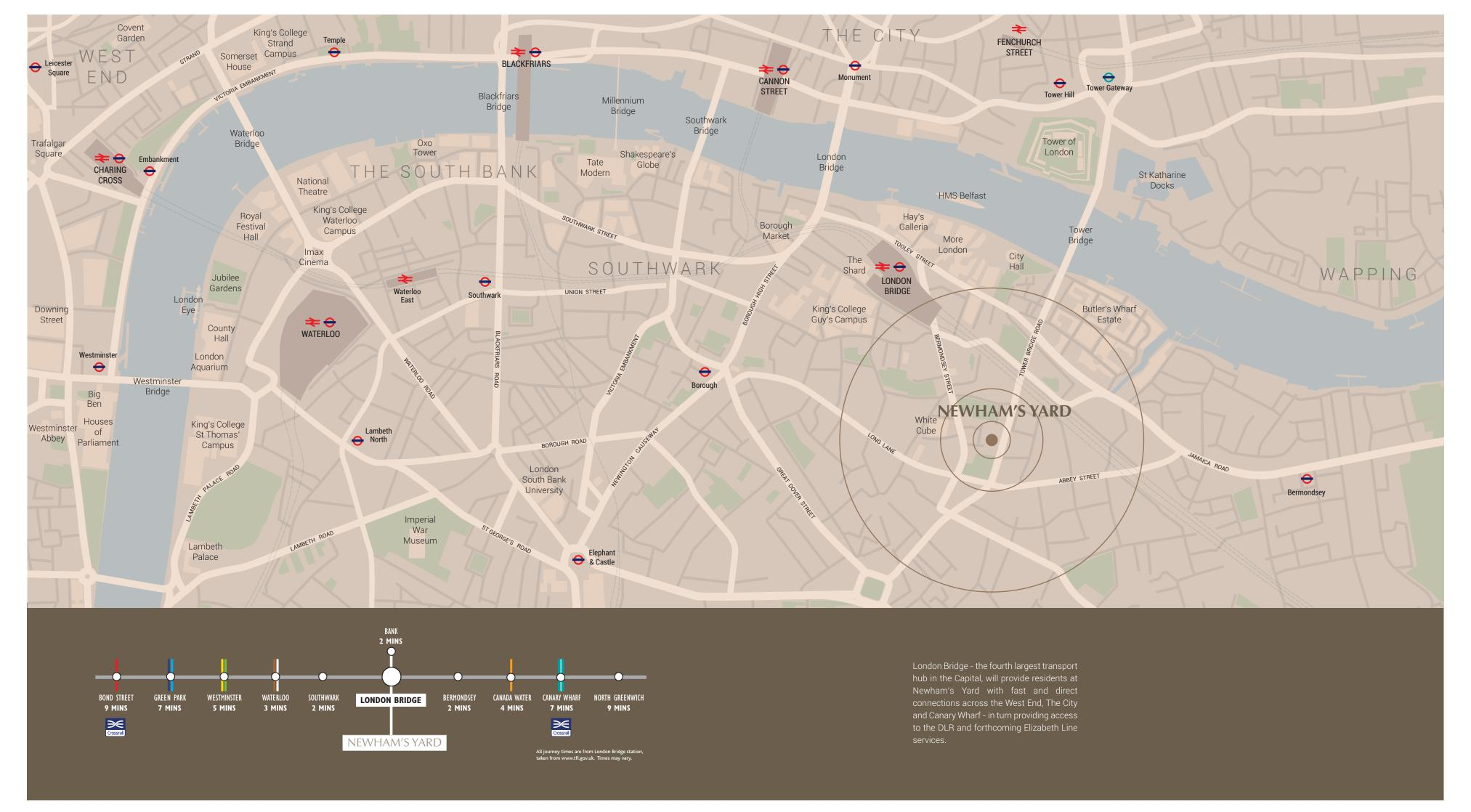
Newham's Yard is nestled within a singularly unique and niche pocket of London's South Bank which is dominated by the atmospheric charm and artisan culture of Bermondsey Street.

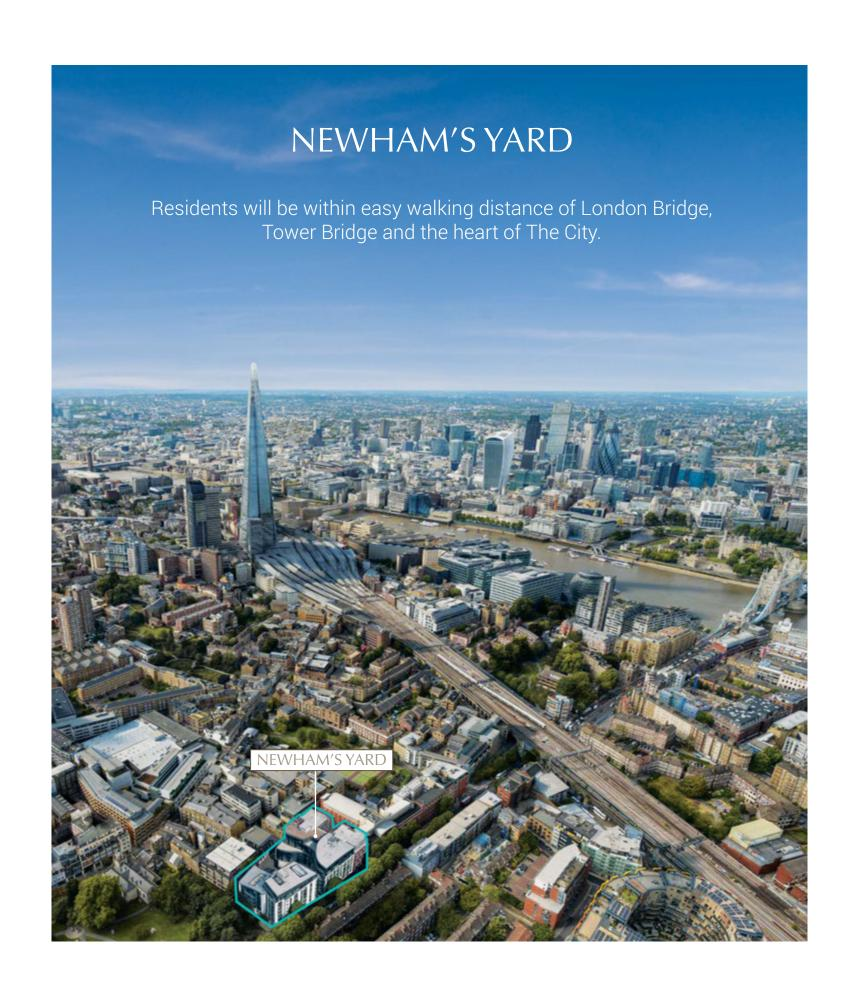
Bermondsey Street

A cosmopolitan showcase on your doorstep

The apartments at Newham's Yard are located within a few minutes walk of this haven of chic boutiques, al-fresco bars and gastro eateries that nestle alongside quirky curio shops, converted warehouses and the famed Bermondsey Antiques Market situated in Bermondsey Square - officially coveted as 'London's best public space'.



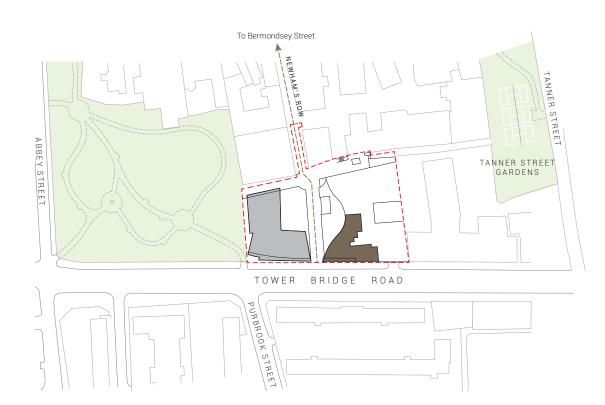








TOWER BRIDGE ROAD



Residents of Newham's Yard will have direct pedestrianised access to Bermondsey Street via Newham's Row, while also being a stones throw from the tranquil green oasis of St Mary Magdalen gardens.



Apartment features include:

- Balcony or terrace to selected apartments.
- Amtico walnut plank flooring throughout living areas and bedrooms.
- Large format Valentino Elegance wall and floor tiling to bathrooms.
- Designer kitchens with graphite base units and white mountain larch wall units.
- Sonos Play One multi-room speaker technology with Sonos Play Bar.
- Black track feature spot lighting system in principal living areas and bedrooms.
- Black skirting, ironmongery and sanitary ware.
- Living room and all bedroom sockets Sky Q enabled (subject to subscription)

2nd floor

7th floor

6th floor

5th floor

4th floor

3rd floor

702

502

402

Studio apartment

1 bed apartment


2 bed apartment


2/3 bed apartment




| '2









- 18



















Studio apartment

205 305

Internal	38.6 sq м	415 sq ft
External	3.8 sq м	41 sq ft





1 bedroom apartment

202 302

Internal 39.7 sq m 427 sq ft

Internal 36.6 SQ M 394 SQ FT 12.6 sq м 135 sq fт External

Studio & 1 bedroom apartments

Apartment layouts shown are intended to be correct, but are subject to architectural finalisation, precise details may vary. Total areas are accurate to within 5%.















1 bedroom apartment

203 303

Internal 51.3 sq M 551 sq FT

1 bedroom apartments

Apartment layouts shown are intended to be correct, but are subject to architectural finalisation, precise details may vary. Total areas are accurate to within 5%.



1 bedroom apartment

201 301

Internal 48.1 sq M 518 sq FT



1 bedroom apartment

206 306

Internal 52.6 sq M 566 sq FT















2 bedroom apartment

Internal 71.0 sq m 764 sq ft

2 bedroom apartments



2 bedroom apartment

402 Internal	63.2 sq m	680 sq ft
502 Internal	63.2 sq m	680 sq ft
602 Internal	61.2 sq м	659 sq ft
702 Internal	61.2 sq м	659 sq ft



2 bedroom apartment

401 Internal	73.2 ѕо м	788 sq ft
501 Internal	73.4 ѕо м	790 sq ft
601 Internal	73.3 ѕо м	789 sq ft
701 Internal	71.8 ѕо м	773 sq ft

Apartment layouts shown are intended to be correct, but are subject to architectural finalisation, precise details may vary. Total areas are accurate to within 5%.















2 bedroom apartment

504

Internal	79.4 sq м	855 sq F
External	4.6 sq m	49 sq ft

2 bedroom apartments

Apartment layouts shown are intended to be correct, but are subject to architectural finalisation, precise details may vary. Total areas are accurate to within 5%.



31 |

















2 bedroom apartments

Apartment layouts shown are intended to be correct, but are subject to architectural finalisation, precise details may vary. Total areas are accurate to within 5%.

2 | 3

















2 & 2/3 bedroom apartments

Apartment layouts shown are intended to be correct, but are subject to architectural finalisation, precise details may vary. Total areas are accurate to within 5%.

















2/3 bedroom apartments

Apartment layouts shown are intended to be correct, but are subject to architectural finalisation, precise details may vary. Total areas are accurate to within 5%.

Specification

General

- Walls in soft pebble grey emulsion finish
- · Ceilings in brilliant white matt finish.
- Satin white door linings and architraves.
- Black skirting.
- Internal doors in satin white lacquer finish with ladder detail.
- Gun metal grey or black steel door furniture.
- Amtico walnut plank flooring throughout principal living areas and bedrooms.
- Gun metal grey or black brushed switch and socket plates.
- Black track spot lighting system in principal living areas and bedrooms.
- Recessed LED downlighting with white bezels in bathrooms and cloakrooms.
- Terrestrial and satellite TV, digital radio and telephone sockets to living room and bedroom.
- Living room and all bedroom sockets Sky Q enabled (subject to subscription).
- Thermostatically controlled central heating via graphite grey flat panel radiators.
- · Double glazing throughout.
- Sonos Play One multi-room speaker technology with Sonos Play Bar providing hi-fi quality sound and wireless music streaming to living/dining room (subject to subscription).
- USB sockets to living/dining room and each bedroom.

Kitchens

- Designer kitchens with graphite base units and white mountain larch wall units.
- Stone worktops with smoke grey glass splashback to underside of wall units.
- · LED underlighting to all units.
- Stainless steel bowl and half undermounted sink with black monobloc mixer tap.
- Washer/dryer (free standing if within services cupboard).
- Fully integrated electric appliances to include:

Single low level oven
4 ring ceramic hob
Re-circulating cooker hood
Fridge/freezer
Microwave
Standard dishwasher (slimline in studios and 1 bed apartments)

• Centralised appliance isolator switch panel.

Bathroom/Shower Room

- Large format Valentino Elegance wall and floor tiling to bathrooms.
- Electrical mat underfloor warming.
- Grey timber laminate and mirrored recessed bathroom cabinet with feature lighting.
- White bathroom suite with shower tray or steel bath as appropriate.
- · Coloured glass bath panel.
- · Square profile semi-recessed basin.
- Gun metal grey or black brassware including monobloc mixer tap, thermostatic bath filler/shower mixer.

- Gun metal grey or black shower head over bath and in shower enclosure with low level hose, hand set and concealed plumbing.
- Chrome thermostatic electric heated towel rail.
- Clear glass frameless bath screen/shower enclosure.
- Shaver socket.
- Thermostatically controlled and pressurised hot and cold water.

Bedrooms

- Fully fitted floor to ceiling wardrobe with part mirrored white matt finish doors to each bedroom.
- Telephone extension sockets to each bedroom.

Security

• Video entry system to each apartment.

Communal Areas

- Interior designed double height reception foyer.
- Private residents lifts serving each apartment level.





153 TOWER BRIDGE ROAD LONDON SE1

Sales & Marketing Suite

153 Tower Bridge Road, London SE1 3JE

0203 146 4520

galliardhomes.com



